




IN AFRICA: MODALITIES FOR TARIFF NEGOTIATIONS TOWARDS AN AFRICAN CONTINENTAL FREE TRADE AREA







© 2020, United Nations

This work is available open access by complying with the Creative Commons licence created for intergovernmental organizations, available at http://creativecommons.org/licenses/by/3.0/igo/.

The findings, interpretations and conclusions expressed herein are those of the authors and do not necessarily reflect the views of the United Nations or its officials or Member States.

The designation employed and the presentation of material on any map in this work do not imply the expression of any opinion whatsoever on the part of the United Nations concerning the legal status of any country, territory, city or area or of its authorities, or concerning the delimitation of its frontiers or boundaries.

Photocopies and reproductions of excerpts are allowed with proper credits.

This publication has not been formally edited.

United Nations publication issued by the United Nations Conference on Trade and Development.

UNCTAD/DITC/TNCD/2019/4

eISBN: 978-92-1-004870-5

ACKNOWLEDGEMENTS

ACKNOWLEDGEMENTS

The report was prepared by Taisuke Ito, Trade Negotiations and Commercial Diplomacy Branch, Division on International Trade and Commodities.

The study was originally prepared at the request of the African Union Commission as part of UNCTAD's technical support on AfCFTA negotiations to assist African Union member States in their conceptualization and elaboration of possible modalities for AfCFTA tariff negotiations. An earlier version of the paper, entitled as "Elements of the modalities for the African Continental Free Trade Area market access negotiations on tariffs: Some key issues for consideration", was circulated at an UNCTAD's High-level Round Table at the tenth World Trade Organization (WTO) Ministerial Conference in Nairobi, Kenya ("CFTA: Making it work for Africa: A joint event with the Government of Kenya, Commonwealth Secretariat, and African Union Commission" (16 December 2015).

This earlier version was presented at a Capacity Building Workshop held at the occasion of the inaugural formal session of the AfCFTA Negotiating Forum (23 February 2016, Addis Ababa, Ethiopia); ECOWAS-UNCTAD-GIZ Stakeholder Consultation to develop a regional strategy for the AfCFTA Negotiations (9–11 March 2016, Accra, Ghana); the 3rd meeting of the CFTA Negotiating Forum (3–7 October 2016, Addis Ababa, Ethiopia), the African Trade Week 2016 (28 and 30 November 2016, Addis Ababa, Ethiopia) and the Orientation Workshop and the 5th meeting of CFTA Negotiating Forum (27 February–1 March 2017, Addis Ababa, Ethiopia).

The preparation of the report also benefited from discussions in the following meetings: ECA-AUC Expert Meetings on Drafting AfCFTA Agreements (2–5 May and 20–22 July 2016, Nairobi, Kenya); the 7th session of the Continental Task Force (9–11 January 2017, Nairobi, Kenya); the 7th meeting of the AfCFTA Negotiating Forum (2–7 October 2017, Addis Ababa, Ethiopia); the 8th meeting of the AfCFTA Negotiating Forum (20–23 November 2017, Abuja, Nigeria); the 9th meeting of the AfCFTA Negotiating Forum (5–9 February 2018, Addis Ababa, Ethiopia); Dedicated session with legal experts of the AfCFTA Negotiating Forum (Addis Ababa, Ethiopia, 9–10 May 2018); the 11th meeting of the AfCFTA Negotiating Forum (Dakar, Senegal, 27–28 May 2018); African Union Consultative Workshop on Market Access Concessions on Trade in Goods for CEN-SAD, ECCAS, ECOWAS and UMA (Abuja, Nigeria, 11–12 July 2018); and the 14th meeting of the AfCFTA Negotiating Forum (Cairo, Egypt, 5–8 December 2018).

Comments received from the following UNCTAD colleagues on the earlier draft are gratefully acknowledged: Liping Zhang, Edward Chisanga, Martine Julsaint-Kidane, Mesut Saygili, Christian Knebel, Samuel Munyaneza, Mussie Delelegn, Graham Mott, Mina Mashayekhi, Bonapas Onguglo, Lucas Assunçao, Joy Kategekwa and Sophia Twarog.

The cover and graphics were designed by Laura Moresino-Borini and the desktop publishing was performed by Belén Camarasa.

CONTENTS

2.1. Issues 20 2.2. Most Favoured Nation vs. reciprocity 20 2.3. Base rates 2 2.4. African Continental Free Trade Area configurations and negotiating parties 22	Ackno	nowledgements	ii
Introduction 1. State of play in intra-African trade and protection 1.1. Intra-African trade 5. 1.2. Tariffs 1.5. Tariffs 1.5. Tariffs 1.5. Tariffs 1.5. Tariffs 1.5. Tariffs 1.6. Tariffs 2.6. Tariffs <t< th=""><th>Abbre</th><th>reviations and acronyms</th><th>vii</th></t<>	Abbre	reviations and acronyms	vii
1. State of play in intra-African trade and protection 7 1.1. Intra-African trade 8 1.2. Tariffs 16 1.3. Literature on the effect of African Continental Free Trade Area 18 2. Negotiating structure 19 2.1. Issues 20 2.2. Most Favoured Nation vs. reciprocity 20 2.3. Base rates 21 2.4. African Continental Free Trade Area configurations and negotiating parties 22 3. Tariff elimination modalities 25 3.1. Defining the level of ambition 27 3.2. Defining liberalization approaches and transition arrangements 34 3.3. Special and differential treatment (SDT) 46 Conclusions 46 Annexes 47	Execu	cutive summary	ix
1.1. Intra-African trade	Intro	oduction	1
1.2. Tariffs	1. Sta	ate of play in intra-African trade and protection	7
1.3. Literature on the effect of African Continental Free Trade Area	1	1.1. Intra-African trade	8
2. Negotiating structure	1	1.2. Tariffs	15
2.1. Issues	1	1.3. Literature on the effect of African Continental Free Trade Area	18
2.2. Most Favoured Nation vs. reciprocity 2.3. Base rates 2.4. African Continental Free Trade Area configurations and negotiating parties 22.5. Tariff elimination modalities 25. 3.1. Defining the level of ambition 27. 3.2. Defining liberalization approaches and transition arrangements 3.3. Special and differential treatment (SDT) 40. Conclusions 40. Annexes 41.	2. 1	Negotiating structure	19
2.3. Base rates	2	2.1. Issues	20
2.4. African Continental Free Trade Area configurations and negotiating parties 22 3. Tariff elimination modalities 25 3.1. Defining the level of ambition 27 3.2. Defining liberalization approaches and transition arrangements 32 3.3. Special and differential treatment (SDT) 40 Conclusions 45 References 46 Annexes 47	2	2.2. Most Favoured Nation vs. reciprocity	20
3. Tariff elimination modalities	2	2.3. Base rates	21
3.1. Defining the level of ambition	2	2.4. African Continental Free Trade Area configurations and negotiating parties	22
3.2. Defining liberalization approaches and transition arrangements 34 3.3. Special and differential treatment (SDT) 40 Conclusions 43 References 46 Annexes 47	3. 1	Tariff elimination modalities	25
3.3. Special and differential treatment (SDT). 40 Conclusions 43 References 46 Annexes 47	3	3.1. Defining the level of ambition	27
Conclusions 43 References 46 Annexes 47	3	3.2. Defining liberalization approaches and transition arrangements	34
References 46 Annexes 47	3	3.3. Special and differential treatment (SDT)	40
Annexes	Conc	clusions	43
	Refere	rences	46
Endnotes	Annex	exes	47
	Endno	notes	58

List of B	oxes	
Box 1:	The objectives and guiding principles adopted by the African Union Assembly (Assembly/AU/11(XXV) Annex I)	3
Box 2:	Modalities for the African Continental Free Trade Area Tariff Negotiations	3
List of Fi	gures	
Figure 1:	Value and share of intra-Africa exports in total African exports, 1995–2018	8
Figure 2:	Intra-Africa exports by RECs, average 2014–2016	9
Figure 3:	Share of intra-African and intra-REC exports in total exports, average 2014–2016	9
Figure 4:	REC imports from Africa, 2014–2016 average	. 14
Figure 5:	Weighted average MFN and effectively applied ariffs applied on imports from Africa by product, MFN and AHS, 2016	. 16
Figure 6:	Weighted average tariffs applied on imports from Africa by degree of processing, 2016	. 17
Figure 7:	RECs' implied tariff revenue on imports from RECs, 2016	. 17
Figure 8:	The share of duty-free tariff lines by tariff regime, South Africa and Tunisia	. 29
Figure 9:	Proportion of dutiable intra-African imports represented by excluded tariff lines	. 32
Figure 10	2: Estimated tariff revenues protected by different thresholds for tariff lines and import value limits	. 33
Figure 11	: Estimated tariff revenues protected by the exclusion list products	. 34
Figure 12	2: Example of tariff elimination schedule with a uniform transition period	. 36
Figure 13	3: Example (1) of tariff elimination over modulated transition periods for different product categories	. 37
Figure 14	1: Example (2) of tariff elimination over modulated transition periods for different product categories	. 38
Figure 15	5: Tariff elimination schedule of the United States for certain products under the original Trans-Pacific Partnership Agreement	. 41

List of Tables

预览已结束, 完整报告链接和二维码如下:

 $https://www.yunbaogao.cn/report/index/report?reportId=5_8749$



