UNITED NATIONS CONFERENCE ON TRADE AND DEVELOPMENT



# HANDBOOK OF STATISTICS

68 4321 3240654+6874687687+87+874 468746456468574687463432131.45665046 4007 File 201 File 20 6857468746456468574687463432131.4563246546416 73/89 6857468746456468574687463432131.4563246546416541257 48 40 74873/8907468540368790247687869701786768791871967324685796813074 6746046857468746456468574687463432131.4513074687464346874065 3874873/89074 .56354 6874634321311307468 643468740654608716 07687458748502858578705745 41025761807068746876987378973354585460468546854 68796876346879876463579873240654+6874687687+87+874657468768435468747687687435 6378673874873/890746854036879024768786970178676879187196732468579 68-4604685 192785587874874546746046857468746456468574687463432131.45665046879867 6436468796876346879876463579873240654+6874687687+87+874657468768435 786378673874873/8907468540368790247687869701786768791871967324 587874874546746046857468746456468574687463432131.456987 68796876346879876463579873240654+6874687687+87+87465745 4 21 641654125758721872/89719278558787487454674604685746874 579873240654+6874687687+87+8746 873240654+6874687687+87 873240654+6874687687+8 +8 9873240654+6874687687 7+87 73240654+6874 



UNITED NATIONS





#### United Nations Conference on Trade and Development

Sales No. E.17.II.D.7

26 January 2018 English only

**UNCTAD Handbook of Statistics 2017** 

Corrigendum

Figure 3.3.1, page 52

For (Millions of United States dollars) read (Billions of United States dollars)

Figure 3.3.2, page 53

For (Millions of United States dollars) read (Billions of United States dollars)





UNITED NATIONS CONFERENCE ON TRADE AND DEVELOPMENT



# HANDBOOK OF STATISTICS

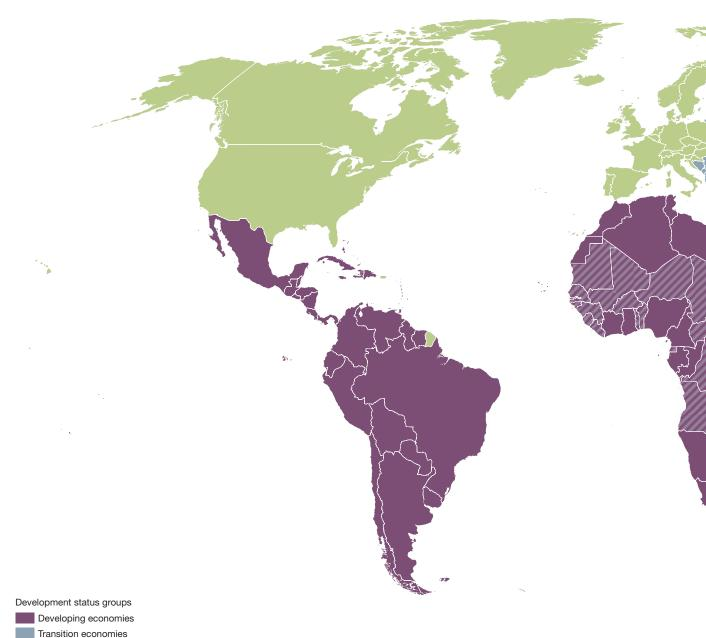


UNITED NATIONS New York and Geneva, 2017



Handbook of Statistics

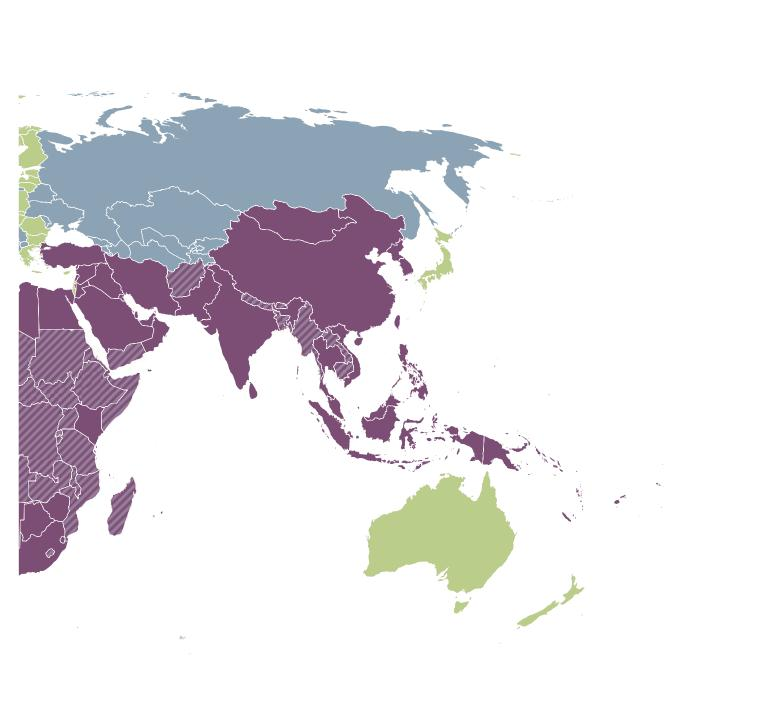
### The world by development status



Developed economies

LDCs (Least developed countries)





#### © Copyright United Nations 2017 All rights reserved

Requests to reproduce excerpts or to photocopy should be addressed to the Copyright Clearance Center at copyright. com.

All other queries on rights and licences, including subsidiary rights, should be addressed to:

United Nations Publications 300 East 42nd Street New York, New York 10017 United States of America Email: publications@un.org Website: shop.un.org

The designations employed and the presentation of material on any map in this work do not imply the expression of any opinion whatsoever on the part of the United Nations concerning the legal status of any country, territory, city or area or of its authorities, or concerning the delimitation of its frontiers or boundaries.

United Nations publication issued by the United Nations Conference on Trade and Development.

#### TD/STAT. 42

ISBN: 978-92-1-112916-8 eISBN: 978-92-1-362276-6 ISSN: 1992-8408 Sales No.: E.17.II.D.7

## 2017

### Notes

The tables in this handbook represent extractions from or analytical summaries of the datasets contained in the UNCTADstat data portal, available at:

#### http://unctadstat.unctad.org/

UNCTADstat is continuously updated and enhanced, thus providing users with the latest available data. Consequently, the figures from this handbook, which presents statistics at one point in time, may not always correspond to the figures in UNCTADstat.

Basic information on concepts, definitions and calculation methods of the presented data is provided in the boxes titled "Concepts and definitions" in each section and in annex 6.3 of this handbook. Detailed information on the sources and methods used for the production of the UNCTADstat data can be found in the documentation attached to the respective UNCTADstat dataset (UNCTAD, 2017a).

Where the designation "economy" appears, it refers to a country, a territory or an area. The assignment of economies to specific groups is done for statistical convenience and does not imply any assumption regarding the political or other affiliation of these economies by the United Nations. Likewise, the designations "developing", "transition" and "developed" are intended for statistical convenience and do not necessarily express a judgement about the stage reached by a particular economy in the development process.

Unless otherwise specified, the values of groups of economies represent the sums of the values of the individual economies included in the group. Calculation of these aggregates may take into account data estimated by the UNCTAD secretariat that are not necessarily reported separately. In cases in which an insufficient number of data points are available within a group of economies, no aggregation is undertaken and the symbol (-) is assigned.

Due to rounding, values do not necessarily add up exactly to their corresponding totals.


United States dollars (US\$) are expressed in current United States dollars of the year to which they refer, unless otherwise specified.

Due to space constraints, the names of the following countries may appear in abbreviated form: the Plurinational State of Bolivia, the Democratic People's Republic of Korea, the Democratic Republic of the Congo, the Islamic Republic of Iran, Lao People's Democratic Republic, the Federated States of Micronesia, the former Yugoslav Republic of Macedonia, the United Kingdom of Great Britain and Northern Ireland, and the Bolivarian Republic of Venezuela.

The UNCTAD Handbook of Statistics 2017 is available as a printed copy or in PDF format from the UNCTAD website, at http://unctad.org/en/Pages/Publications/Handbook-of-Statistics.aspx.



## Handbook of Statistics





https://www.yunbaogao.cn/report/index/report?reportId=5\_9210

