### SESSION 8

# AID FOR TRADE IN SERVICES

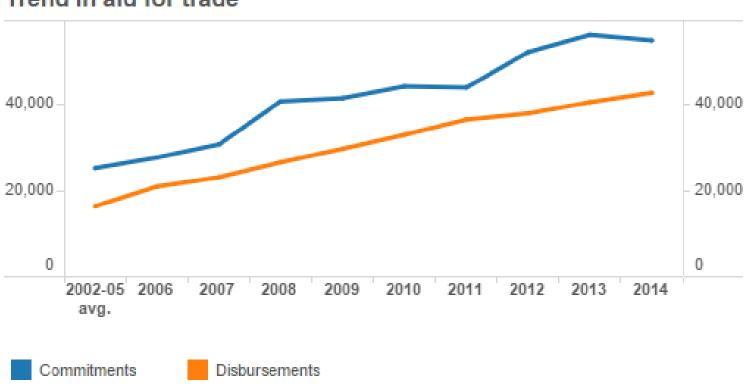
Mr. Teemu Alexander Puutio
As. Economic Affairs Officer
Trade, Investment and Innovation Division, UNESCAP



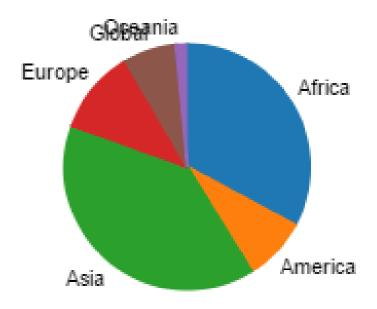
TRAINING COURSE ON
"TRADE IN SERVICES NEGOTIATIONS"
31 March – 1 April 2016
United Nations Conference Centre, Bangkok, Thailand

## AID FOR TRADE IN SERVICES FLOWS

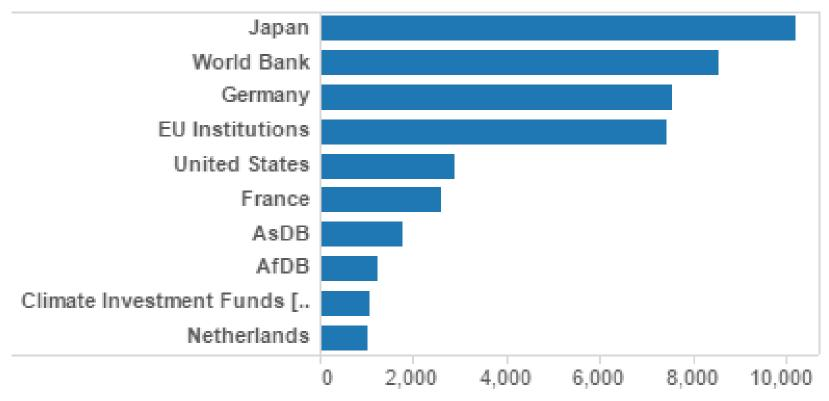
#### Trend in aid for trade



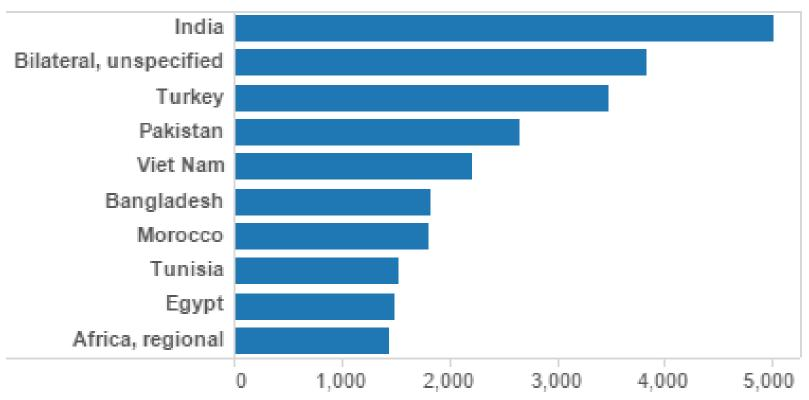
#### Regional distribution of aid for trade, 2014



#### Top ten donors of aid for trade, 2014

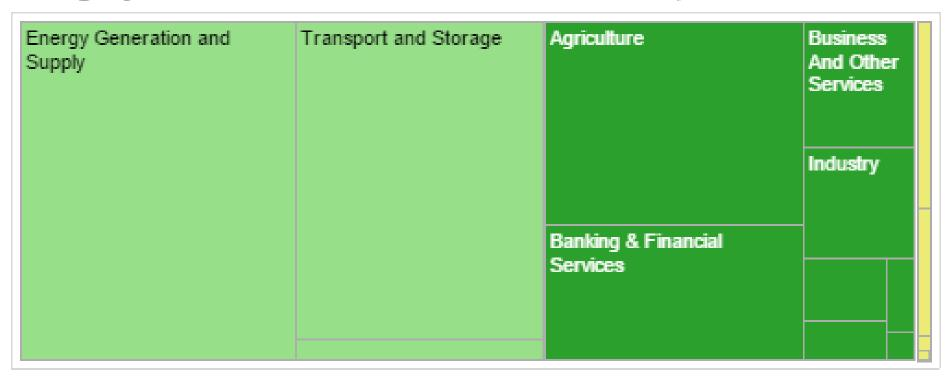


#### Top ten recipients of aid for trade, 2014



### SERVICES AS A USE OF AID FOR TRADE FUNDS

#### Category and sector breakdown of aid for trade, 2014



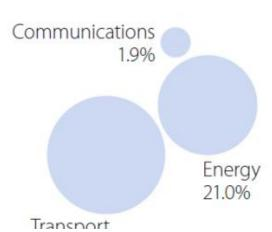
- Building Productive Capacity
- Economic Infrastructure
- Trade Policy & Regulations
- Trade-related Adjustment

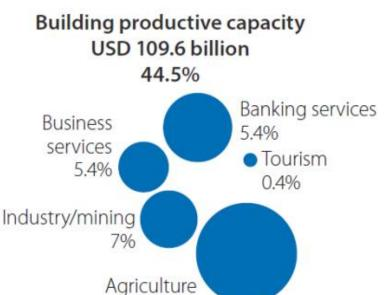
## SERVICES AS A USE OF AID FOR TRADE FUNDS

Trade policy and regulations 7.6 billion 3.1%



Economic infrastructure USD 129 billion 52.4%





预览已结束, 完整报告链接和二维码如下:

https://www.yunbaogao.cn/report/index/report?reportId=5 3368



21 60%