Regional Expert Group Meeting on Policy Options for Sustainable Transport Development

27-29 November 2013, Incheon

Sustainable Transport Development: Global Mandates & Regional Overview of Transport Development

Madan B. Regmi, DEng

Transport Division UNESCAP, Bangkok

United Nations Mandates

Global

- Rio+20, focus on three pillars of sustainability
 - Economic
 - Social
 - Environmental
- Millennium Development Goals, 8
- Kyoto Protocol new protocol by 2015
- Regional

- Regional Action Programme for Transport Development, 2012-2016 (Ministerial Conference on Transport, 2012)
 - Sustainable transport development (10 Thematic Areas)
- Forum of Asian Ministers of Transport, Nov. 2013
- Sustainable Development Goals (beyond 2015)





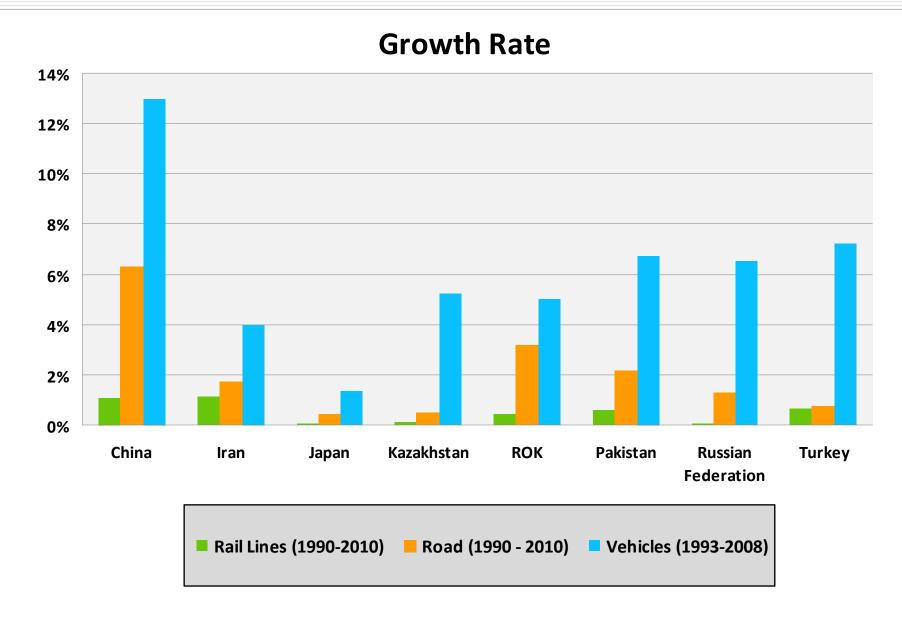
Rio+20 Outcome Document (Transport)

- Transport and mobility are key to Sustainable Development
- Efficient movement of goods and people
- Energy efficient multimodal transport system
- Clean fuels and vehicles
- Integrated approach to planning
- □ Affordable and sustainable transport
- Sustainable transit transport- need of landlocked and transit countries
- Capacity development

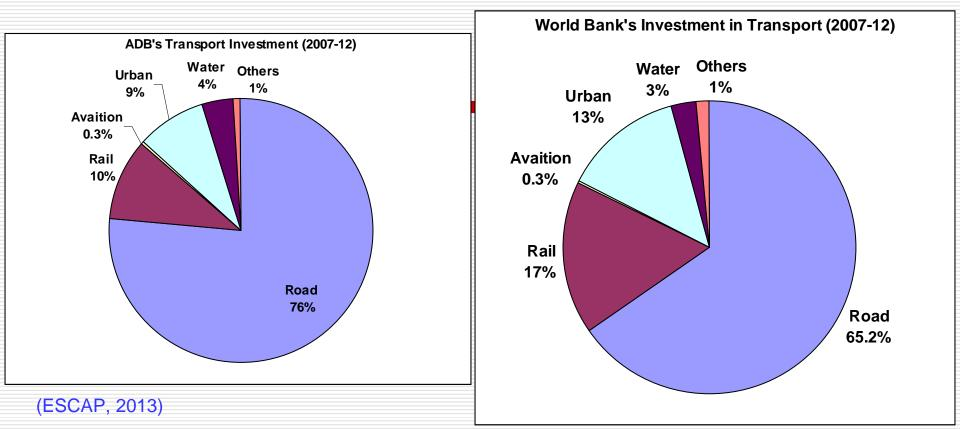
Post 2015 Development Agenda

- Sustainable Development Goals
- Open Working Group
- □ Inclusion of Transport in SDG:
- Sustainable transport that enables universal access to safe, clean, and affordable mobility
 - Increase access to mass transportation
 - Reduce urban air pollution
 - Increase efficiency of vehicle fleet
 - Reduce road fatalities
- □ SDG agreed by Sept. 2015

Growth of railways, road and vehicles



Pattern of Investment in Transport



Railway and water transport are more environmental friendly than roads
 Majority of investment is in roads

- □Rail and Urban transport investment increasing
- Limited investment aviation, inland water transport and coastal shipping

Regional Transport Networks & Intermodal Integration







- Integration of Highway, Railways, Inland waterways
- Shipping, port and logistics networks
- Facilitate and promote modal shift
- Infrastructure and services

Intermodal Logistics

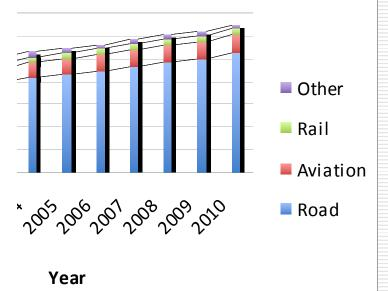
Electrified Railways: Japan-61%, China-46%, RF-51%, India-30%, Malaysia-20%, Austarlia-8%

https://www.yunbaogao.cn/report/index/report?reportId=5_6130 维码如 1



nsumption

sumption, Transport AP Countries)



World-236.2 mil TOE
ESCAP-64.8 mil TOE (27.4% of world)
Road- 81%
Avaition-13%
Rail- 4%
Others- 2%