
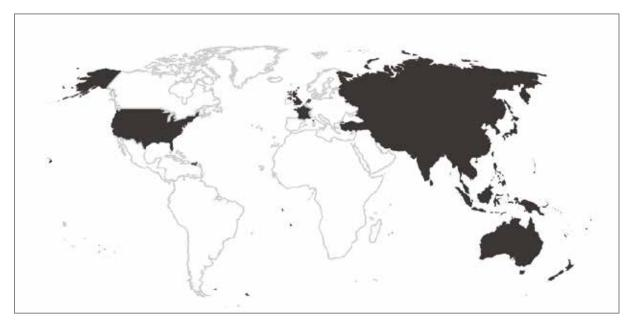


in East and North-East Asia 2021

Based on the United Nations Global Survey on Digital and Sustainable Trade Facilitation







The shaded areas of the map indicate ESCAP members and associate members.*

The Economic and Social Commission for Asia and the Pacific (ESCAP) serves as the United Nations' regional hub promoting cooperation among countries to achieve inclusive and sustainable development. The largest regional intergovernmental platform with 53 Member States and 9 Associate Members, ESCAP has emerged as a strong regional think-tank offering countries sound analytical products that shed insight into the evolving economic, social and environmental dynamics of the region. The Commission's strategic focus is to deliver on the 2030 Agenda for Sustainable Development, which it does by reinforcing and deepening regional cooperation and integration to advance connectivity, financial cooperation and market integration. ESCAP's research and analysis coupled with its policy advisory services, capacity building and technical assistance to governments aims to support countries' sustainable and inclusive development ambitions.

Disclaimers:

The designation employed and the presentation of the material in the Report do not imply the expression of any opinion whatsoever on the part of the Secretariat of the United Nations concerning the legal status of any country, territory, city or area or of its authorities, or concerning the delimitation of its frontiers or boundaries. The United Nations bears no responsibility for the availability or functionality of URLs.

Opinion, figures and estimates set forth in this publication are the responsibility of the authors and should not necessarily be considered as reflecting the views or carrying the endorsement of the United Nations. Any errors are the responsibility of the authors. Mention of firm names and commercial products does not imply the endorsement of the United Nations.

Copyright © United Nations 2021 All rights reserved



ACKNOWLEDGEMENTS

The East and North-East Asia report is part of a global survey effort on the implementation of trade facilitation and paperless trade measures, undertaken jointly by the five United Nations Regional Commissions for Africa (ECA), Europe (ECE), Asia and the Pacific (ESCAP), Latin America and the Caribbean (ECLAC) and West Asia (ESCWA).

The report was prepared by ESCAP. Jiangyuan Fu and Chorthip Utoktham, under the guidance of Soo Hyun Kim and the overall supervision of Yann Duval, all from the Trade, Investment and Innovation Division (TIID) of ESCAP, provided the analysis of data for East and North-East Asia, collected as part of the United Nations Global Survey on Digital and Sustainable Trade Facilitation 2021. The research assistance provided by Ruixin Xie in data collection and finalizing the report is appreciated. Anisa Hussein informally edited and formatted the report. Arom Sanguanyuang created the cover design.

Sangwon Lim from ESCAP contributed to the survey efforts, particularly by facilitating data collection and validation from relevant experts in several countries. The United Nations Network of Experts for Paperless Trade and Transport in Asia and the Pacific (UNNExT), a knowledge community supported by ESCAP and ECE, also greatly facilitated data collection. Ma. Fideles S. Sadicon and staff from the East and North-East Asia Office of ESCAP reviewed the report.

Inputs to the expert group meeting on trade facilitation in times of crisis and epidemic in the Asia-Pacific region (virtual, July 2020) as well as the results from the pilot survey on trade facilitation in times of crisis and pandemic (conducted in 2020, with the Asia-Pacific results published in a regional report in January 2021), contributed to the development of the additional measures on trade facilitation in times of crisis. In addition, comments and suggestions received from participants at the Launch of the United Nations Global Survey on Digital and Sustainable Trade Facilitation 2021 (virtual, July 2021), where the 2021 Survey results were presented, are gratefully acknowledged. The authors are also grateful to the following organizations and individuals for their inputs and suggestions for the development of the 2021 Survey: Alexander R. Malaket, formerly of the International Chamber of Commerce (ICC) Banking Commission, and Andrew Wilson from the ICC for the 'Trade Finance Facilitation' component; Candice White from the World Economic Forum (WEF); and Alexandre Larouche-Maltais and Sijia Sun from UNCTAD for the 'Women in Trade Facilitation' component. Preparation of the report benefited from the United Nations Development Account project "Transport and trade connectivity in the age of pandemics: contactless, seamless and collaborative UN solutions".

EXECUTIVE SUMMARY

Reducing trade costs is essential in enabling economies to participate in regional and global value chains effectively and continue using trade as an important engine of growth and sustainable development. The recent surge in shipping costs and the subsequent disruption of the international supply chain has put additional pressure on already high trade costs in Asia and the Pacific. Trade facilitation plays a significant role in avoiding unnecessary costs and enhancing efficiency through streamlined and digitalized trade. The World Trade Organization (WTO) Trade Facilitation Agreement (TFA) and regional trade digitalization initiatives such as the Framework Agreement on Facilitation of Cross-border Paperless Trade in Asia and the Pacific (CPTA) provide guidance on measures considered for implementation.

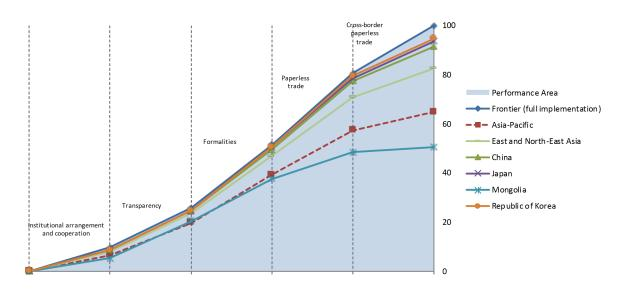
In this context, this report presents results of the 2021 United Nations Global Survey on Digital and Sustainable Trade Facilitation for four countries in East and North-East Asia, namely China, Japan, Republic of Korea and Mongolia, reviewing the progress of trade facilitation reforms. It presents a detailed analysis based on 58 trade facilitation measures that are classified into four groups ("General Trade Facilitation", "Digital Trade Facilitation", "Sustainable Trade Facilitation" and "Other Trade Facilitation") and a further 11 sub-groups covering both binding and non-binding WTO TFA measures, as well as measures beyond the scope of WTO TFA. The report reveals that:

- East and North-East Asia implementation rate of the trade facilitation measures stands at 82.5%, significantly higher than the Asia-Pacific regional average of 64.9%. Within the Asia-Pacific region, the implementation level of East and North-East Asia is next only to that in Australia and New Zealand (96.8%).
- In East and North-East Asia, implementation remains relatively homogenous, except for Mongolia. China, Japan and the Republic of Korea achieve world-leading implementation rates of over 90%, whereas Mongolia stands at approximately 50%.
- East and North-East Asian countries have implemented many of the WTO TFA related measures, particularly transparency and formalities related measures. However, cross-border paperless trade implementation remains relatively low compared to the implementation levels of the other measures.
- Measures under the "Sustainable Trade Facilitation" group are diversely implemented. These measures are not specified in most multilateral and/or regional agreements but need to be further emphasized to ensure that trade facilitation benefits a wider range of stakeholders. Measures regarding agricultural trade facilitation achieve very high implementation, standing at 85.4%. Measures regarding trade facilitation for SMEs also have a relatively high implementation rate, standing at nearly 67%, whereas measures targeted at women in trade are quite low, standing at approximately 47%.
- Measures related to trade facilitation in times of crisis are newly incorporated as part of the 2021 survey, with an implementation rate of approximately 68%, higher than the regional average level.

The analysis presented in this report, based on the latest data available, confirms that digital trade facilitation measures can result in significant benefits to the countries in the subregion. Full implementation of binding and non-binding WTO TFA measures could decrease trade costs by 2.8%. In contrast, digital trade facilitation measures, enabling the seamless electronic exchange of trade data and documents across borders, will help significantly reduce trade costs by 7.5% for East and North-East Asian countries in a full implementation scenario.

Moving forward, trade facilitation implementation may be seen as a step-by-step process, based on the groups of measures included in the survey – i.e., enhancing the institutional arrangement; establishing transparency; implementing efficient trade formalities; development of paperless trade systems, followed by enabling trade data and documents within these systems, including national Single Windows, to be safely and securely used and reused by authorized stakeholders along the international supply chain (see figure). Especially in the case of paperless and cross-border paperless trade, countries need to work together to develop and implement the legal and technical protocols needed for the seamless exchange of regulatory and commercial data and documents within and between countries. In this regard, the Framework Agreement on Facilitation of Cross-border Paperless Trade in Asia and the Pacific (CPTA) could support countries in gradually moving to "less-paper" and then to paperless and cross-border paperless trade by providing a dedicated, inclusive and capacity-building focused intergovernmental platform.

Figure. Moving up the trade facilitation ladder towards seamless international supply chains



Note: the figure shows cumulative trade facilitation implementation scores of Asia-Pacific sub-regions for 31 common trade facilitation measures included in the survey. Full implementation of all measures =100. Source: UN Global Survey on Digital and Sustainable Trade Facilitation 2021, unifsurvey.org.

This East and North-East Asia report may best be read in conjunction with the upcoming Global and Asia-Pacific report on the results of the UN Global Survey on Digital and Sustainable Trade Facilitation 2021, which will be available at https://untfsurvey.org/.

TABLE OF CONTENTS

ACKNOWLEDGEMENTS	İV
EXECUTIVE SUMMARY	
TABLE OF CONTENTS	
IST OF TABLES AND FIGURES	
ABBREVIATIONS	ix
1 INTRODUCTION	2
1.1 BACKGROUND AND OBJECTIVE	2
1.2 SURVEY INSTRUMENT AND METHODOLOGY	4
2 TRADE FACILITATION IMPLEMENTATION: OVERVIEW	6
2.1 MOST AND LEAST IMPLEMENTED TRADE FACILITATION MEASURES	9
2.2 PROGRESS IN IMPLEMENTATION BETWEEN 2019 AND 2021	11
3 IMPLEMENTATION OF TRADE FACILITATION MEASURES: A CLOSER LOOK	13
3.1 TRANSPARENCY	13
3.2 FORMALITIES	15
3.3 INSTITUTIONAL ARRANGEMENT AND COOPERATION	16
3.4 TRANSIT FACILITATION	17
3.5 PAPERLESS TRADE	18
3.6 CROSS-BORDER PAPERLESS TRADE	19
3.7 TRADE FACILITATION FOR SMES	20
3.8 AGRICULTURE TRADE FACILITATION	21
3.9 WOMEN IN TRADE FACILITATION	22
3.10 TRADE FINANCE FACILITATION	23
3.11 TRADE FACILITATION IN TIMES OF CRISIS	24
4 ASSESSING THE IMPACT OF TRADE FACILITATION IN ASEAN	27
5 CONCLUSION AND THE WAY FORWARD	31
ANNEXES	
ANNEX 1: GROUPING OF TRADE FACILITATION MEASURES AND CORRESPONDENCE WITH TFA ARTICLES	34
ANNEX 2: A THREE-STEP APPROACH FOR DATA COLLECTION AND VALIDATION	36
ANNEX 3: DEFINITION OF EACH STAGE OF IMPLEMENTATION	37

LIST OF TABLES AND FIGURES

FIGURES

Figure 1	Trade facilitation implementation in Asia-Pacific sub-regions including East and North-East Asia
Figure 2	Overall implementation of trade facilitation measures in East and North-East Asia countries
Figure 3	Implementation of different groups of trade facilitation measures by East and North-East Asia members
Figure 4	Level of implementation of WTO-TFA related measures (excluding transit) by East and North-East
	Asia members
Figure 5	Trade facilitation implementation by East and North-East Asia members between 2019 and 2021
Figure 6	Average implementation of different sub-groups of trade facilitation measures by East and
	North-East Asia members between 2019 and 2021
Figure 7	State of implementation of 'Transparency' by East and North-East Asia and Asia-Pacific
Figure 8	State of implementation of 'Transparency' in East and North-East Asia
Figure 9	State of implementation of 'Formalities' by East and North-East Asia and Asia-Pacific
Figure 10	State of implementation of trade 'Formalities' in East and North-East Asia
Figure 11	State of implementation of 'Institutional Arrangement and Cooperation' by East and North-East Asia and Asia-Pacific
Figure 12	State of implementation of 'Institutional Arrangement and Cooperation' measures for trade facilitation in East and North-East Asia
Figure 13	State of implementation of 'Transit Facilitation' by East and North-East Asia and Asia-Pacific
Figure 14	State of implementation of 'Transit Facilitation' in East and North-East Asia
Figure 15	State of implementation of 'Paperless Trade' by East and North-East Asia and Asia-Pacific
Figure 16	State of implementation of 'Paperless Trade' in East and North-East Asia
Figure 17	State of implementation of 'Cross-Border Paperless Trade' by East and North-East Asia and Asia-Pacific
Figure 18	State of implementation of 'Cross-border Paperless Trade' in East and North-East Asia
Figure 19	State of implementation of 'Trade Facilitation for SMEs' by East and North-East Asia and Asia-Pacific
Figure 20	State of implementation of 'Trade Facilitation for SMEs' in East and North-East Asia
Figure 21	State of implementation of 'Agricultural Trade Facilitation' by East and North-East Asia and Asia-Pacific
Figure 22	State of implementation of 'Agricultural Trade Facilitation' in East and North-East Asia
Figure 23	State of implementation of 'Women in Trade Facilitation' by East and North-East Asia and Asia-Pacific

预览已结束, 完整报告链接和二维码如下:

https://www.yunbaogao.cn/report/index/report?reportId=5_30920



