

Refugees and Asylum-seekers

as of 30 June 2019





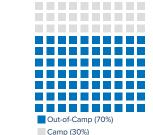
ERITREA		121,516		
SYRIA ²		93,502		
ETHIOPIA	14,	14,272		
CAR	10,	10,279		
YEMEN	3,	3,710		
CHAD	3,1	3,100		
OTHERS	1,69	1,698		

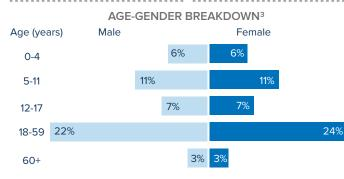
¹Total number of South Sudanese refugees includes UNHCR/COR registered refugees, Immigration Passport Police (IPP) registered figures and unregistered population. Additional sources estimate a total of 1.3 million South Sudanese refugees in Sudan; however, this data require verification.

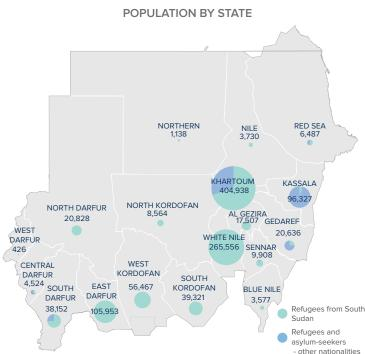
²Total number of Syrian refugees includes both individuals registered by UNHCR and COR, and IPP statistics on annual arrivals and departures since 2011.



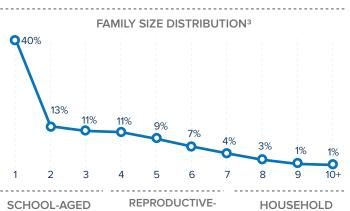
POPULATION DISTRIBUTION





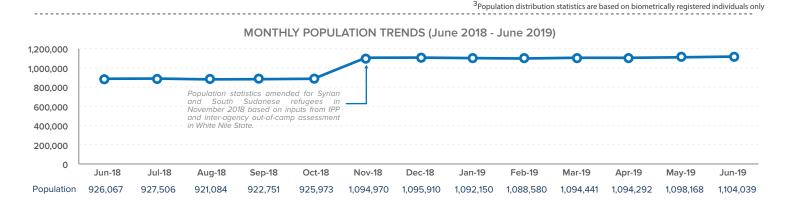


The boundaries and names shown and the designations used on this map do not imply official ment or acceptance by the United Nations



AGED WOMEN/GIRLS CHILDREN (6-17 YRS)³ **DISTRIBUTION3** (13-49 YRS)3 54% 33% 27% Primary '6-13 yrs' (24%)

Women-headed (52%) Child-headed (2%)



Secondary '14-17 yrs' (9%)

我们的产品



大数据平台

国内宏观经济数据库 国际经济合作数据库 行业分析数据库 条约法规平台

国际条约数据库 国外法规数据库

即时信息平台

新闻媒体即时分析 社交媒体即时分析

云报告平台

国内研究报告 国际研究报告

预览已结束, 完整报告链接和二维码如下:

https://www.yunbaogao.cn/report/index/report?reportId=5_17847

