Infant and young child feeding

Counselling cards for health workers







WHO/HEP/NFS/21.24

Director's guide, second edition – Trainer's guide, second edition (including Web Annex A. Guidelines for follow-up after training; Web Annex B. Supportive supervision/mentoring and monitoring; and Web Annex C. Toolkit for supportive supervision/mentoring and monitoring) – Participant's manual, second edition – Counselling cards for health workers – Guidance on the use of counselling cards – Course handouts.

© World Health Organization 2021

Some rights reserved. This work is available under the Creative Commons Attribution-NonCommercial-ShareAlike 3.0 IGO licence (CC BY-NC-SA 3.0 IGO; https://creativecommons.org/licenses/by-nc-sa/3.0/igo).

Under the terms of this licence, you may copy, redistribute and adapt the work for non-commercial purposes, provided the work is appropriately cited, as indicated below. In any use of this work, there should be no suggestion that WHO endorses any specific organization, products or services. The use of the WHO logo is not permitted. If you adapt the work, then you must license your work under the same or equivalent Creative Commons licence. If you create a translation of this work, you should add the following disclaimer along with the suggested citation: "This translation was not created by the World Health Organization (WHO). WHO is not responsible for the content or accuracy of this translation. The original English edition shall be the binding and authentic edition".

Any mediation relating to disputes arising under the licence shall be conducted in accordance with the mediation rules of the World Intellectual Property Organization (http://www.wipo.int/amc/en/mediation/rules/).

Suggested citation. Infant and young child feeding counselling: an integrated course. Counselling cards for health workers. Geneva: World Health Organization; 2021 (WHO/HEP/NFS/21.24). Licence: CC BY-NC-SA 3.0 IGO.

Cataloguing-in-Publication (CIP) data. CIP data are available at http://apps.who.int/iris.

Sales, rights and licensing. To purchase WHO publications, see http://apps.who.int/bookorders. To submit requests for commercial use and queries on rights and licensing, see http://www.who.int/about/licensing.

Third-party materials. If you wish to reuse material from this work that is attributed to a third party, such as tables, figures or images, it is your responsibility to determine whether permission is needed for that reuse and to obtain permission from the copyright holder. The risk of claims resulting from infringement of any third-party-owned component in the work rests solely with the user.

General disclaimers. The designations employed and the presentation of the material in this publication do not imply the expression of any opinion whatsoever on the part of WHO concerning the legal status of any country, territory, city or area or of its authorities, or concerning the delimitation of its frontiers or boundaries. Dotted and dashed lines on maps represent approximate border lines for which there may not yet be full agreement.

The mention of specific companies or of certain manufacturers' products does not imply that they are endorsed or recommended by WHO in preference to others of a similar nature that are not mentioned. Errors and omissions excepted, the names of proprietary products are distinguished by initial capital letters.

All reasonable precautions have been taken by WHO to verify the information contained in this publication. However, the published material is being distributed without warranty of any kind, either expressed or implied. The responsibility for the interpretation and use of the material lies with the reader. In no event shall WHO be liable for damages arising from its use.

Design and layout: Christopher Yuen.

Acknowledgements

This set of Counselling cards has been adapted from the *Community* infant and young child feeding counselling package and form part of the updated *Infant and young child feeding counselling: an integrated course,* second edition, developed by the World Health Organization (WHO) and the United Nations Children's Fund (UNICEF). The *Infant and young child feeding counselling: an integrated course* includes a *Director's guide*, *Trainer's guide* and *Participant's manual*. Additional tools include: *Course handouts; Guidelines for follow-up after training; Supportive supervision/mentoring and monitoring* and an accompanying toolkit; this set of 24 Counselling cards and *Guidance on the use of counselling cards*. These materials can be found online to facilitate their dissemination and adaptation.

The following deserve special recognition for the roles they played in the development of course materials: Ruth Bland, Consultant, Africa Centre for Health and Population Studies, who was the primary author and who also acted as Director of the course in all the field-tests for the first edition: Randa Saadeh, WHO, who oversaw development of the first edition; Peggy Henderson, Nigel Rollins and Constanza Vallenas, WHO, who contributed to the revision of the first edition; Carmen Casanovas, WHO, who contributed to the development and revision of the first edition; Juan Pablo Peña Rosas, Pura Rayco-Solon and Lisa Rogers, WHO, who led the initiation, development and production of the second edition, respectively; Mary Lungaho and Maryanne Stone-Jimenez, consultants, who contributed to the development and testing of the course materials; and Maaike Arts and France Begin, United Nations Children's Fund (UNICEF), who reviewed the

course and provided comments.

Special thanks are due to Helen Armstrong, Genevieve Becker, Hilary Creed-Kanashiro and Felicity Savage King, who were the authors of the original training courses on breastfeeding counselling, complementary feeding counselling, and HIV and infant-feeding counselling; and to Adelheid W. Onyango and Mercedes de Onis who were authors of the training course on child growth assessment. Thanks are also due to Ilgi Ertem and Cutberto Garza, for their technical input, and to Patricia Whitesell Shirey and Florence C Johnson, for developing the modules for the training course on child growth assessment.

The contribution of the many individuals from the countries where the course and counselling tools were field-tested, namely Eswatini, Ghana, Kenya, Zambia and Zimbabwe, and the staff of the UNICEF and WHO regional and country offices concerned, is also gratefully acknowledged.

Thanks are due to the Bill & Melinda Gates Foundation and the Government of the Republic of Korea, for providing financial support for updates to this second edition.

Positive counselling skills

This set of cards was developed for you to help counsel mothers and other caregivers about infant and young child feeding. Positive counselling skills are important for your success. Some basic counselling skills presented below include LISTENING AND LEARNING SKILLS, as well as SKILLS FOR BUILDING CONFIDENCE AND GIVING SUPPORT.

LISTENING AND LEARNING SKILLS

- 1. Use helpful non-verbal communication:
 - Keep your head level with the mother/caregiver
 - Pay attention
 - Remove physical barriers
 - Take time
 - Use appropriate touch
- 2. Ask open questions
- 3. Use responses and gestures that show interest
- 4. Reflect back what the mother/caregiver says
- 5. Empathize show that you understand how the mother/caregiver feels
- 6. Avoid using words that sound judging

SKILLS FOR BUILDING CONFIDENCE AND GIVING SUPPORT

- 1. Accept what a mother/caregiver thinks and feels
- Recognize and praise what a mother/caregiver and baby are doing right
- 3. Give practical help
- 4. Give a little, relevant information
- 5. Use simple language
- 6. Make one or two suggestions, not commands

IYCF three-step counselling

The following Three-step counselling will help you to counsel, problem-solve and reach an agreement with mothers/caregivers about infant and young child feeding. The three steps are Assess, Analyse and Act.

Step 1: Assess – ask, listen and observe

- Greet the caregiver, using friendly language and gestures.
- Ask some initial questions that encourage them to talk.
- Listen to what is being said and observe what is going on, using your LISTENING AND LEARNING SKILLS, and SKILLS FOR BUILDING CONFIDENCE AND GIVING SUPPORT.
- Assess the age-appropriate feeding practice(s) and the condition or health of the child and caregiver.

Step 2: ANALYSE – identify difficulty and if there is more than one, prioritize the difficulties

- Decide whether the feeding you observe is ageappropriate and whether the condition or health of the child and caregiver is good.
- If there are no apparent difficulties, praise the caregiver and focus on providing the information needed for the next stage of the child's development.
- If one or more feeding difficulties are present, or the condition or health of the child or caregiver is poor, prioritize the difficulties.
- Answer the caregiver's questions (if any).

Step 3: ACT – discuss, suggest a small amount of relevant information, agree on do-able action

- Depending on the factors analysed above, select a small amount of information to share with the mother or caregiver that is most relevant to their situation.
- Be sure to praise the caregiver for what they are doing well.
- Present options for addressing the feeding difficulty or condition of health of the child or caregiver, in terms of small do-able actions. These actions should be time-bound (within the next few days or weeks).
- Share key information with the caregiver, using appropriate Counselling cards and/or pamphlets and answering questions as needed.
- Help the caregiver select one option that they agree to try, in order to address or overcome the difficulty or condition that has been identified. This is called "reaching an agreement".
- Suggest where the caregiver can find additional support. Refer if appropriate, and/or encourage participation in educational talks or infant and young child feeding support groups in the community.
- Confirm that the caregiver knows where to find a community volunteer and/or other health worker.
- Agree on when you will meet again, if appropriate.
- Thank the caregiver for their time.

Contents

- Counselling Card 1. During the first 6 months, your baby needs ONLY breast milk
- Counselling Card 2. The importance of exclusive breastfeeding during the first 6 months
- **Counselling Card 3. Good attachment**
- **Counselling Card 4. Breastfeeding positions**
- Counselling Card 5. Growth monitoring
- Counselling Card 6. Expressing breast milk and cup-feeding
- Counselling Card 7. When you are separated from your baby
- Counselling Card 8. Supporting women living with HIV to breastfeed
- Counselling Card 9. Conditions needed for safe use of replacement feeding
- Counselling Card 10. How to heat-treat breast milk
- Counselling Card 11. Supporting women living with HIV who use replacement feeding
- Counselling Card 12. Feeding the non-breastfed child from 6 up to 24 months
- Counselling Card 13. Good hygiene (cleanliness) practices prevent disease
- Counselling Card 14. Antenatal counselling and early skin-to-skin contact
- Counselling Card 15. Breastfeed on demand
- Counselling Card 16. Start complementary feeding at 6 months
- **Counselling Card 17. Food variety**
- Counselling Card 18. Complementary feeding from 6 up to 9 months
- Counselling Card 19. Complementary feeding from 9 up to 12 months
- Counselling Card 20. Complementary feeding from 12 up to 24 months
- Counselling Card 21. How to add micronutrient powder (MNP) to complementary foods
- Counselling Card 22. Feeding the sick child aged over 6 months
- Counselling Card 23. Feeding a low-birth-weight baby
- Counselling card 24. Hand-washing

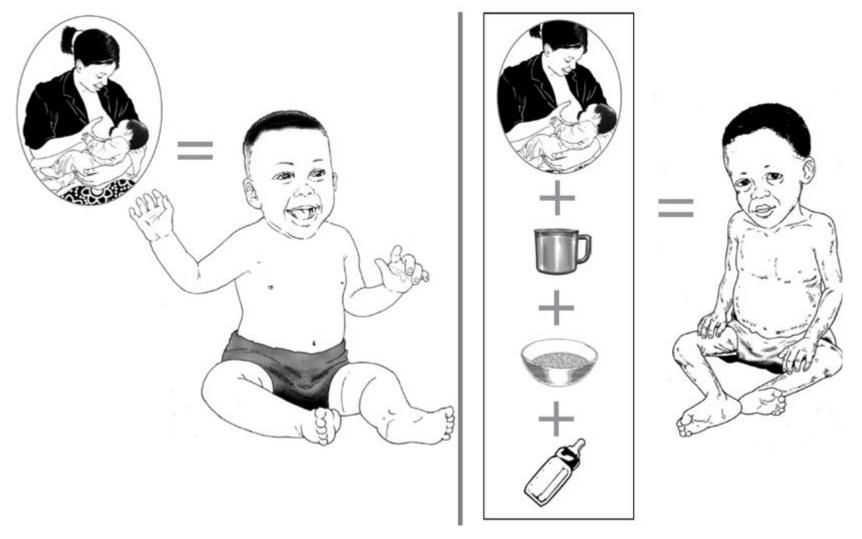
During the first 6 months, your baby needs ONLY breast milk



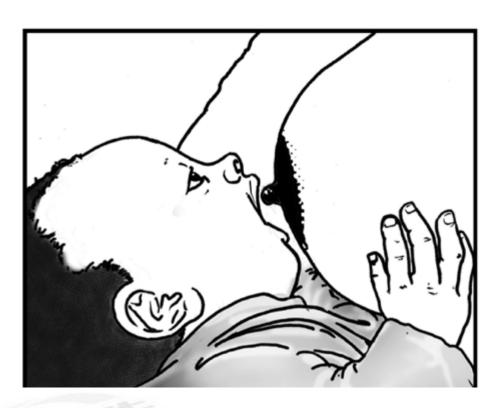


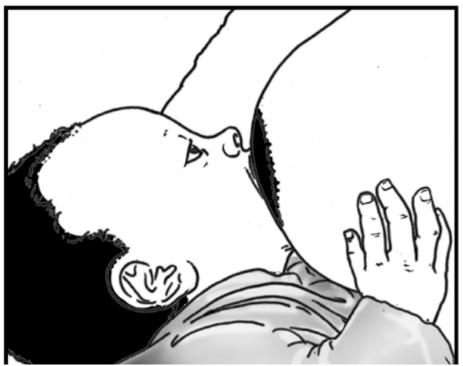


The importance of exclusive breastfeeding during the first 6 months



Good attachment





预览已结束, 完整报告链接和二维码如下:

https://www.yunbaogao.cn/report/index/report?reportId=5_23557

