PROGRESS ON DRINKING WATER, SANITATION AND HYGIENE IN SCHOOLS

SPECIAL FOCUS ON COVID-19

WHO/UNICEF JOINT MONITORING PROGRAMME FOR WATER SUPPLY, SANITATION AND HYGIENE



UNICEF JMP



Progress on drinking water, sanitation and hygiene in schools Special focus on COVID-19

ISBN: 978-92-806-5142-3

© United Nations Children's Fund (UNICEF) and World Health Organization (WHO), 2020

All rights reserved. Permission is required to reproduce any part of this publication. Requests for permission should be addressed to UNICEF, Division of Communication, 3 United Nations Plaza, New York 10017, USA (email: nyhqdoc.permit@unicef.org).

Suggested citation. Progress on drinking water, sanitation and hygiene in schools: special focus on COVID-19. New York: United Nations Children's Fund (UNICEF) and World Health Organization (WHO), 2020.

Photographs. Front cover: ©UNICEF/UNI338883/Panjwani; Page 4: ©UNICEF/UN0274934/Panjwani; Page 10: ©UNICEF/UNI38736/ZIAVOULA; Page 11: © NICEF/UNI330870/ Frank Dejongh; Page 12: ©UNICEF/UNI329516; Page 15: ©UNICEF/UNI302788/Ralaivita; Page 16: ©UNICEF/UN0274906/ Panjwani; Page 18: ©UNICEF/UN0248292; Page 21: ©UNICEF/UNI298737/Gumulira; Page 23: ©UNICEF/UNI297216/Schermbrucker; Page 25: ©UNICEF/ UN0266999/Raoelison; Page 26: ©UNICEF/UNI38410/Haque; Page 29: ©UNICEF/UNI220750/Kaliyev; Page 30: ©UNICEF/UNI233881/Noorani ; Page 31: ©UNICEF/UN033689/Arcos; Page 32: ©UNICEF/UN0145999/Schermbrucker; Page 34: ©UNICEF/UNI332615/Acosta; Page 35: ©UNICEF/ UNI343180/Choufany; Page 36: ©UNICEF/UN0268450/Brown; Page 37: ©UNICEF/UN0267932/Akhbar Latif; Page 38: ©UNICEF/UNI313272/Matas; Page 39:© UNICEF/UNI343763/Panjwani; Page 42: ©UNICEF/UN0327738/Ralaivita; Page 43: ©UNICEF/UNI220524/Viet Hung; Page 45: ©UNICEF/ UN059600/Arcos ;Page 47: ©UNICEF/UNI147530/Romana; Page 48: ©UNICEF/UNI180045/Colfs; Page 49: ©UNICEF/UNI386264/Ma; Page 50: ©UNICEF/ UN016418/Singh; Page 52: ©UNICEF/UNI139002/Haque; Page 53: ©UNICEF/UNI18251/Noorani; Page 54: ©UNICEF/UNI280341/Dejongh; Page 55: ©UNICEF/UNI346129/Modola; Page 57: ©UNICEF/UN0208010/Dejongh; Page 60: ©UNICEF/UNI344629/Fong/AFP; Page 63: ©UNICEF/ UN0267952/Akhbar Latif; Page 65: ©UNICEF/UNI330871// Frank Dejongh; Page 67: ©UNICEF/UN0311071; Page 86: ©UNICEF/UN0326757

General disclaimers. The designations employed and the presentation of the material in this publication do not imply the expression of any opinion whatsoever on the part of WHO or UNICEF concerning the legal status of any country, territory, city or area or of its authorities, or concerning the delimitation of its frontiers or boundaries. Dotted and dashed lines on maps represent approximate border lines for which there may not yet be full agreement.

The mention of specific companies or of certain manufacturers' products does not imply that they are endorsed or recommended by WHO or UNICEF in preference to others of a similar nature that are not mentioned. Errors and omissions excepted, the names of proprietary products are distinguished by initial capital letters.

The figures included in this report have been estimated by the WHO/UNICEF Joint Monitoring Programme for Water Supply, Sanitation and Hygiene (https:// washdata.org) to ensure compatibility; thus, they are not necessarily the official statistics of the concerned country, area or territory, which may use alternative rigorous methods.

All reasonable precautions have been taken by the World Health Organization and UNICEF to verify the information contained in this publication. However, the published material is being distributed without warranty of any kind, either expressed or implied. The responsibility for the interpretation and use of the material lies with the reader. In no event shall the World Health Organization and UNICEF be liable for damages arising from its use.

Edited by Richard Steele. Design, layout and production by Cecilia Silva Venturini. Printed in New York, USA.

PROGRESS ON DRINKING WATER, SANITATION AND HYGIENE IN SCHOOLS

SPECIAL FOCUS ON COVID-19









CONTENTS

HIGHLIGHTS	6
Drinking water in schools	7
Sanitation in schools	8
Hygiene in schools	9

1. INTRODUCTION	10
2030 vision for WASH in schools	10
Accelerating progress in response to COVID-19	11
Additional indicators for expanded monitoring	14
Data sources used for this report	15

2. PROGRESS ON DRINKING WATER

IN SCHOOLS	16
Basic drinking water services	16
Limited drinking water services	20
No drinking water service	22

Basic sanitation services	26
Limited sanitation services	29
No sanitation service	30

4. PROGRESS ON HYGIENE IN SCHOOLS	34
Basic hygiene services	34
Limited hygiene services	37
No hygiene service	38
5. REDUCING INEQUALITIES	
IN WASH IN SCHOOLS	42
Inequalities between school levels	42
Inequalities between urban, rural and sub-national regions	43
Inequalities between different school types	46
mequalities between unerent school types	40
6. PROVIDING SAFE AND INCLUSIVE	
0. FROVIDING SAFE AND INCLUSIVE	
FACILITIES FOR ALL	54
	54 55
FACILITIES FOR ALL	
FACILITIES FOR ALL Providing inclusive WASH services for all students	
FACILITIES FOR ALL Providing inclusive WASH services for all students Safe and effective learning environments for all (SDG 4.a)	55 61
FACILITIES FOR ALL Providing inclusive WASH services for all students Safe and effective learning environments	55 61
FACILITIES FOR ALL Providing inclusive WASH services for all students Safe and effective learning environments for all (SDG 4.a)	55 61
 FACILITIES FOR ALL Providing inclusive WASH services for all students Safe and effective learning environments for all (SDG 4.a) 7. ANNEXES 	55 61 66
 FACILITIES FOR ALL Providing inclusive WASH services for all students Safe and effective learning environments for all (SDG 4.a) 7. ANNEXES Annex 1: Methods 	55 61 66 66
 FACILITIES FOR ALL Providing inclusive WASH services for all students Safe and effective learning environments for all (SDG 4.a) 7. ANNEXES Annex 1: Methods Annex 2: Regional groupings 	55 61 66 66 70

HIGHLIGHTS

The World Health Organization (WHO) and the United Nations Children's Fund (UNICEF), through the WHO/UNICEF Joint Monitoring Programme (JMP), produce internationally comparable estimates of progress on drinking water, sanitation and hygiene (WASH) and are responsible for monitoring the Sustainable Development Goal (SDG) targets related to WASH. Since the establishment of the SDGs, the JMP has published global baseline reports on WASH in households (2017), WASH in schools (2018) and WASH in health care facilities (2019), and a progress update on households (2019). This report presents updated national, regional and global estimates for WASH in schools up to the year 2019, with a special focus on the implications for ensuring the safety of students and school staff during the coronavirus disease 2019 (COVID-19) pandemic.

The JMP uses service ladders to benchmark and compare progress across countries on WASH in schools (Figure 1). These service ladders are designed to track progress towards a basic level of service, which is the indicator used for global monitoring of SDG targets related to WASH in schools. This report also highlights additional indicators that have been used for national monitoring of WASH in schools and identifies those most relevant for monitoring efforts to prevent and control the spread of COVID-19 (Box 1).

JMP service ladders for WASH in schools

SERVICE LEVEL	DRINKING WATER	SANITATION	HYGIENE
BASIC SERVICE	Drinking water from an improved source and water is available at the school at the time of the survey	Improved sanitation facilities at the school that are single-sex and usable (available, functional and private) at the time of the survey	Handwashing facilities with water and soap available at the school at the time of the survey
LIMITED SERVICE	Drinking water from an improved source but water is unavailable at the school at the time of the survey	Improved sanitation facilities at the school that are either not single-sex or not usable at the time of the survey	Handwashing facilities with water but no soap available at the school at the time of the survey
NO SERVICE	Drinking water from an unimproved source or no water source at the school	Unimproved sanitation facilities or no sanitation facilities at the school	No handwashing facilities or no water available at the school

FIGURE 1 JMP service ladders for global monitoring of WASH in schools

BOX 1 WASH and COVID-19 infection prevention and control in schools

The COVID-19 pandemic highlights the need to accelerate progress on WASH in schools

Global school closures in response to the COVID-19 pandemic present an unprecedented risk to children's education and wellbeing. Prolonged closures will have negative impacts on learning outcomes and disrupt school-based services essential for the nutrition, health, welfare and protection of vulnerable children. WHO and UNICEF guidelines on COVID-19 infection prevention and control in schools identify a range of measures that need to be in place for schools to reopen and operate safely. They emphasize the importance of hygiene for reducing transmission and recommend all schools enforce regular handwashing, ensure daily disinfection and cleaning of surfaces, provide basic water, sanitation and waste management facilities, and follow appropriate environmental cleaning and decontamination procedures. However, in the 60 countries identified as having the highest risk¹ of health and humanitarian crisis due to COVID-19, one in two schools lacked basic water and sanitation services and three in four lacked basic handwashing services at the start of the pandemic. Accelerating progress in countries with the lowest coverage of WASH in schools will therefore be critical to improve school safety during the COVID-19 pandemic and beyond.

¹ INFORM COVID-19 Risk Index countries classified as at 'high' or 'very high' risk of health and humanitarian impacts overwhelming national response capacity and requiring humanitarian assistance <https://drmkc.jrc.ec.europa.eu/inform-index/INFORM-Covid-19>.

DRINKING WATER IN SCHOOLS

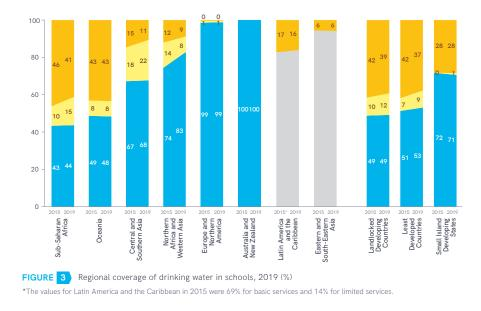
In 2019,

- 120 countries and 6 out of 8 SDG regions had estimates for basic drinking water services in schools, representing 60% of the global school-age population.
- 69% of schools had a basic drinking water service (improved source with water available at the time of the survey); 16% had a limited service (improved source with water unavailable); and 15% had no drinking water service (unimproved source or no source at all).
- 584 million children lacked a basic drinking water service at their school, including 297 million whose schools had an improved source with no water available, and 287 million whose schools still had no water service.
- Global coverage of basic drinking water services in schools had increased by 0.4 percentage points per year since 2015. Achieving universal access by 2030 would require a seven-fold increase in the current rates of progress.
- Coverage of basic water services in schools ranged from 44% in sub-Saharan Africa to 100% in Australia and New Zealand.
- 3 out of 4 secondary schools (74%) and 2 out of 3 primary schools (66%) had a basic water service. There were insufficient data to calculate global estimates for pre-primary schools.
- 61% of rural schools had a basic water service and 17% had no service. 6% of urban schools had no water service but there were insufficient data to estimate coverage of basic services.
- Nearly half (48%) of all children with no water service at their school lived in Least Developed Countries (LDCs).
- In the 60 countries at highest risk of health and humanitarian crisis due to COVID-19¹, half of children (50%) lacked a basic water service at their school at the start of the pandemic.

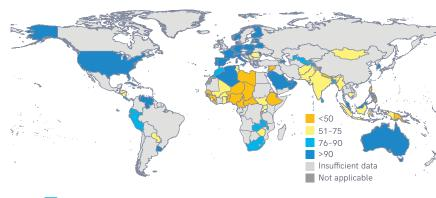
Globally, 69% of schools had a basic drinking water service in 2019



6 out of 8 SDG regions had estimates for basic drinking water services in 2019



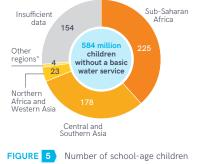
76 out of 120 countries² had >75% coverage of basic drinking water services in schools in 2019





² The JMP tracks progress for 234 countries, areas and territories, including all United Nations Member States. Statistics in this report refer to countries, areas or territories. For further details see https://washdata.org/.

2 out of 5 children without a basic drinking water service at school lived in sub-Saharan Africa in 2019



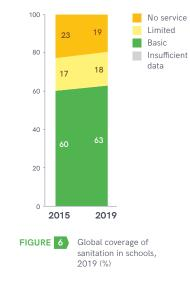
without a basic drinking water service at school, 2019 (millions)

* Oceania, Europe and Northern America, Australia and New Zealand

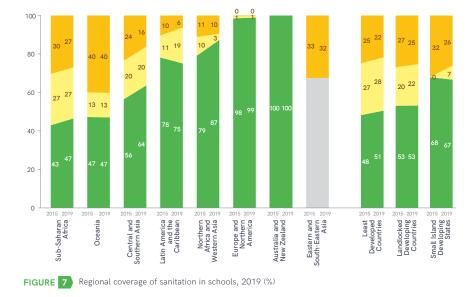
In 2019,

- 117 countries and 7 out of 8 SDG regions had estimates for basic sanitation services in schools, representing 58% of the global schoolage population.
- 63% of schools had a basic sanitation service (improved single-sex facilities that were usable at the time of the survey); 18% had a limited service (improved facilities that were not singlesex or not usable); and 19% had no sanitation service (unimproved facilities or none at all).
- 698 million children lacked a basic sanitation service at their school, including 331 million whose schools had improved facilities that were not single-sex or not usable, and 367 million whose schools still had no sanitation service.
- Global coverage of basic sanitation services in schools had increased by 0.7 percentage points per year since 2015. Achieving universal access by 2030 would require a five-fold increase in the current rates of progress.
- Coverage of basic sanitation services in schools ranged from 47% in sub-Saharan Africa to 100% in Australia and New Zealand.
- 71% of secondary schools and 60% of primary schools had a basic sanitation service. There were insufficient data to calculate global estimates for pre-primary schools.
- 44% of rural schools had a basic sanitation

Globally, 63% of schools had a basic sanitation service in 2019



7 out of 8 SDG regions had estimates for basic sanitation services in 2019



71 out of 117 countries had >75% coverage of basic sanitation services in schools in 2019

Over half of children without a basic sanitation service at school lived in 2 SDG regions in 2019



预览已结束, 完整报告链接和二维码如下:

https://www.yunbaogao.cn/report/index/report?reportId=5_24440

